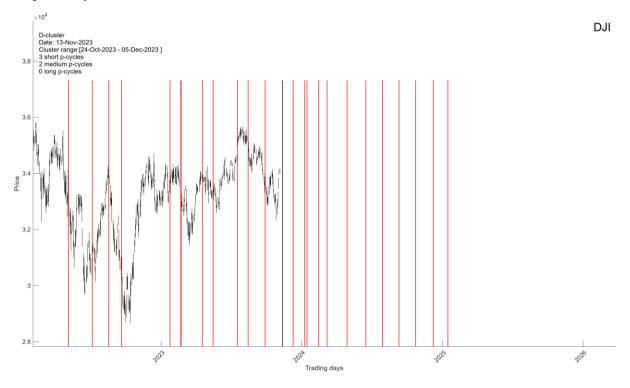
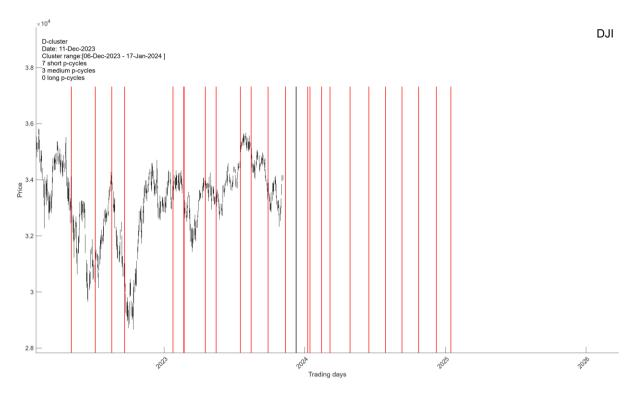
# Report on DJI short-term analysis Analysis date: Nov-13-2023

## I. Time clusters

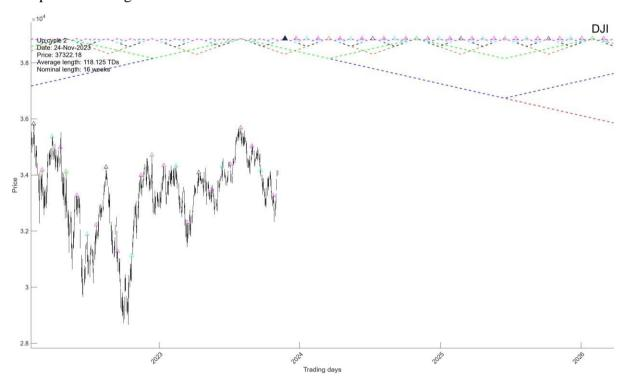
### Long-term clusters

There are two medium D-Clusters arriving on Nov-13-2023 and Dec-11-2023, respectively.



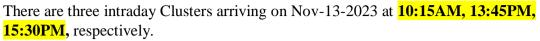


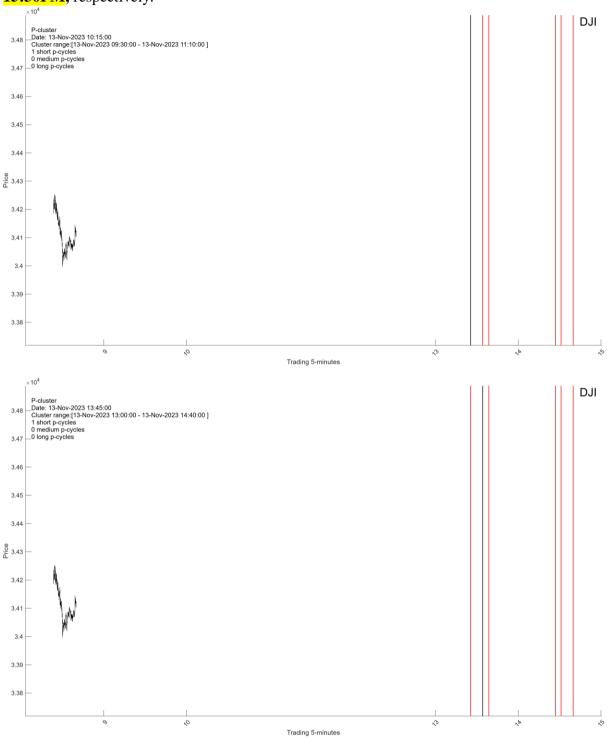
There is a 16-week up cycle composite arriving on Nov-24-2023 and a 34-day downcycle composite arriving on Nov-21-2023.

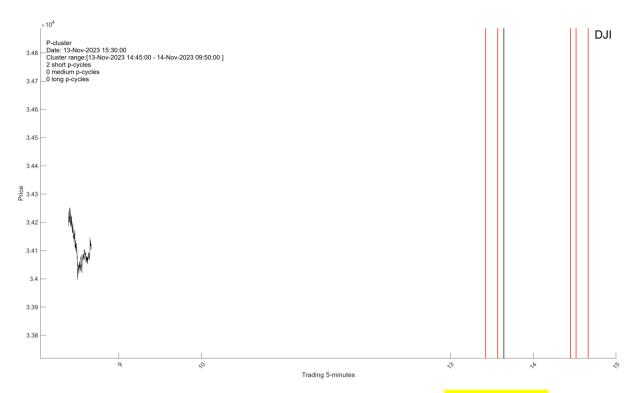




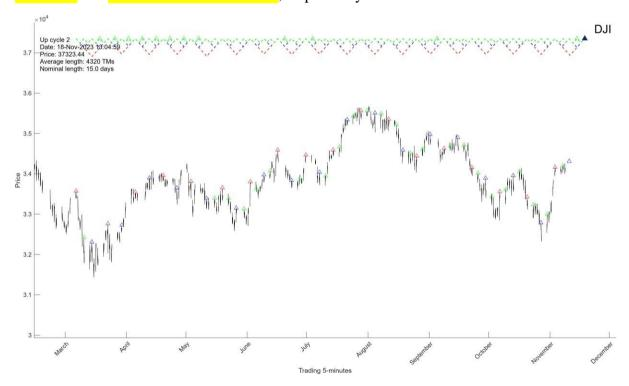
#### **Short-term clusters**

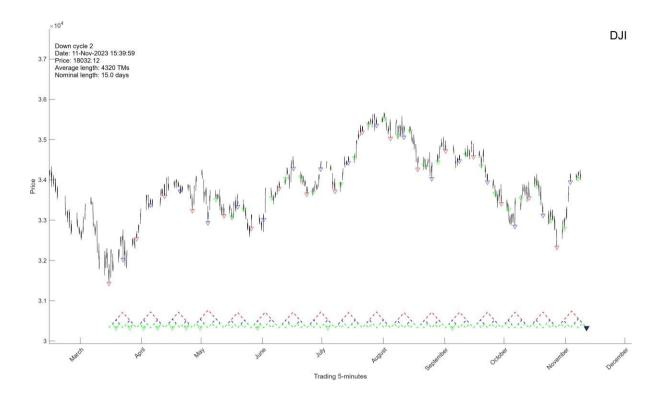




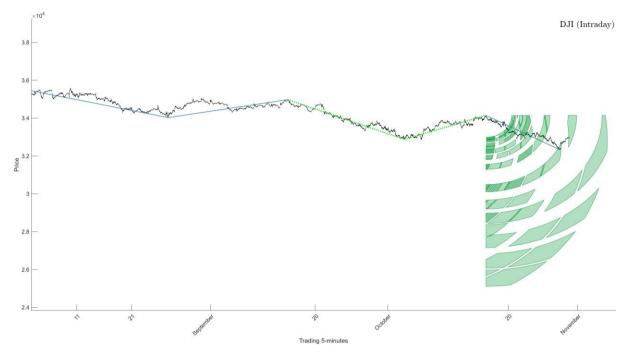


A 15-day up and down cycle composites are expected to arrive on **Nov-18-2023 at 13:05PM** and **Nov-11-2023 at 15:40PM**, respectively.



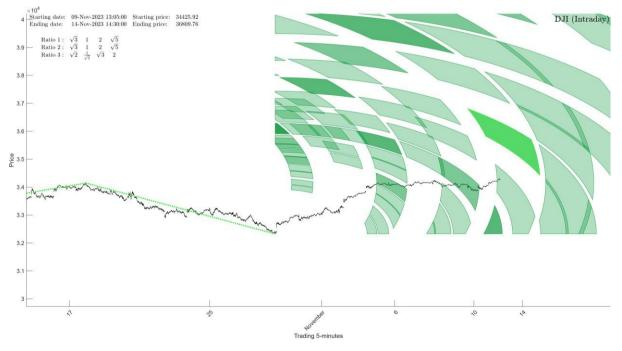


## II. Price projection

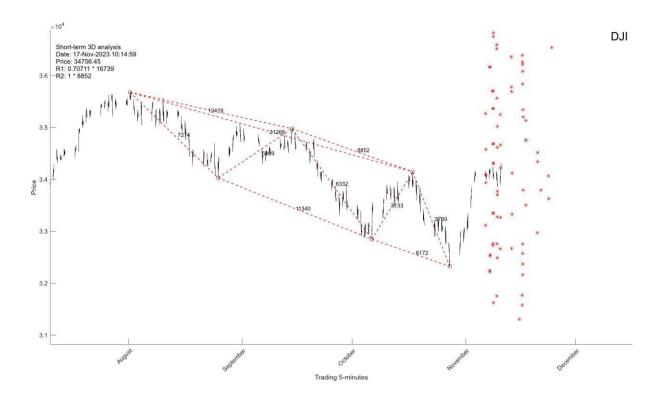


Oct-27-2023 low makes sense in terms of mid-term intraday geometry. Moreover, it was he last possible (in time) hit into a green region telling us that the market will increase.

DJI got exactly into the green region we were pointing out meaning that the Friday high makes intraday geometrical sense. The next green region starts at 34,425.



There is an intersection point with 34756 price for Nov-17-2023 at 10:15.



## **III.** Report Summary

**Long-term clusters:** Two down Clusters arriving on Nov-13-2023 and Dec-11-2023. **Short-term clusters**: Three Clusters arriving on Nov-13-2023 at 10:15AM, 13:45PM, 15:30PM.

**Mid-term composite cycles**: A 16-week up cycle composite arriving on Nov-24-2023 and a 34-day down cycle composite arriving on Nov-21-2023.

**Short-term composite cycles:** A 15-day up cycle composite is expected to arrive on Nov-18-2023 at 13:05PM and a 15-day down cycle composite Nov-11-2023 at 15:40PM.

**Time conjunction**: long, mid and short-term time clusters/cycles intersect in the period between Nov-11-2023 to Nov-13-2023.

Next time/price intersection of interest: is expected on Nov-17-2023 +/- 1 TD at 34,750.

## IV. Analytical conclusion

PLEASE SUBSCRIBE TO VIEW

V. Trading recommendation

PLEASE SUBSCRIBE TO VIEW